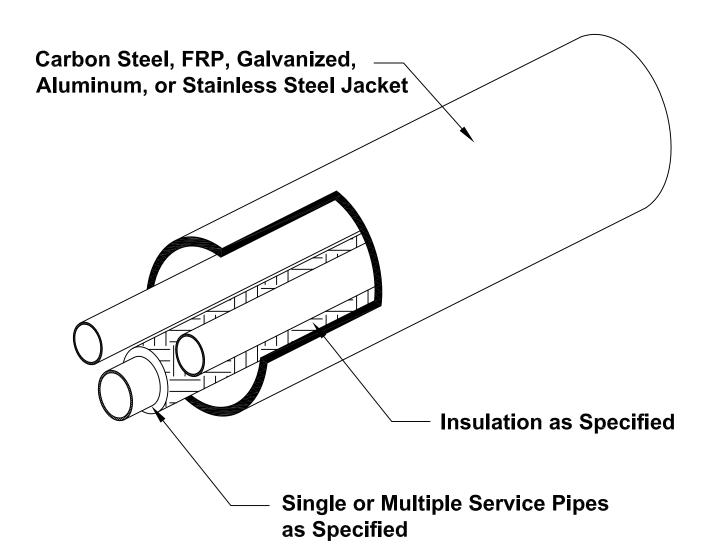
TRICON DOUBLE-CON PIPE SYSTEM

For Applications Up To 450° F Below And Above Ground

- □ Condensate
- □ Fuel Oil
- □ Heating Hot Water

- □ Low Pressure Steam
- □ Process Piping
- □ Steam





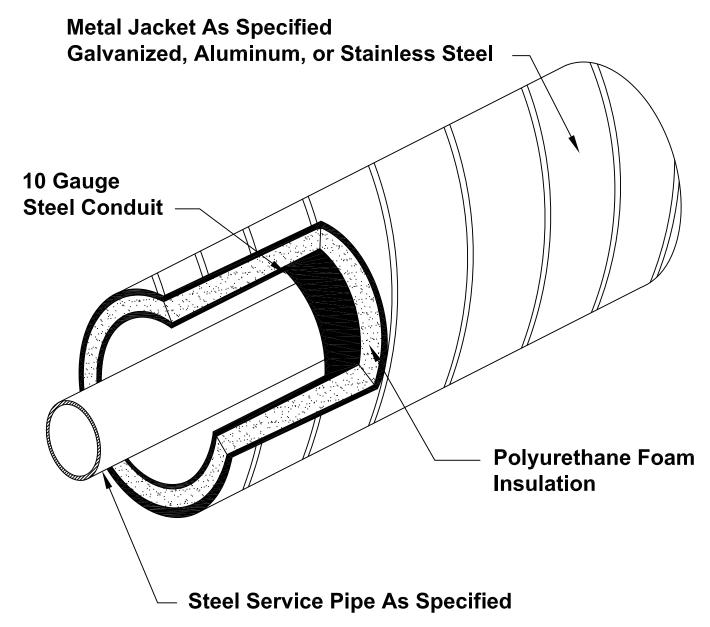
P.O. Box 361, Canastota, New York 13032 Tel: 315.697.8787 Fax: 315.697.8788

TRICON DOUBLE-CON CONTAINMENT PIPE SYSTEM

For Above Ground Containment Piping Systems

- □ Fuel Oil
- □ Solvents

- □ Gasoline
- □ Hazardous Fluids





P.O. Box 361, Canastota, New York 13032 Tel: 315.697.8787 Fax: 315.697.8788

TABLE 1

	Option 1		Option 2	
Pipe	FRP	FRP	Steel	Steel
Size	Jacket	Jacket	Jacket	Jacket
	O.D.	Wall	O.D.	Wall
1/2"	3.50"	.090"	3.500"	.120"
3/4"	3.50"	.090"	3.500"	.120"
1"	4.50"	.085"	4.500"	.120"
11/4"	4.50"	.085"	4.500"	.120"
11/2"	4.50"	.085"	4.500"	.120"
2"	4.50"	.085"	4.500"	.120"
21/2"	6.63"	.120"	6.625"	.134"
3"	6.63"	.120"	6.625"	.134"
4"	8.64"	.140"	8.625"	.134"
5"	8.64"	.140"	8.625"	.134"
6"	10.70	.170"	10.750"	.134"

TRICON Double-Con Containment System is a factory fabricated containment system for above and below ground transportation of hazardous fluids. The most widely used system can be designed with a steel carrier pipe and a secondary steel outer pipe.

Carrier Pipe:

Carbon steel service pipe shall be standard weight or extra heavy, A53 ERW or A106 seamless beveled for welding. (Stainless Steel piping shall be Type 304L or 316L. – Copper piping to be Type K cleaned and capped for medical use or Type L) All joints for pipe 2 ½" and larger in size shall be butt-welded. Sizes 2" and smaller shall be socket welded. Straight lengths of piping will be supplied with 6" of piping exposed at each end for field joint fabrication. Pipe lengths to be supplied in 21-42 ft. lengths.

Containment Pipe For Above Grade:

The outer conduit shall be a smooth wall, spiral welded steel conforming to ASTM Specification A-139, or electric resistance welded steel pipe conforming to ASTM Specification A-135, or as specified.

Containment Pipe Coating For Above Grade:

Red Oxide Primer, factory coated up to 3-4 mils dry film thickness.

Containment Pipe For Below Grade:

The outer conduit shall be a nonmetallic fiberglass conforming to ASTM 2310 standard classification TRP-11CX and ASTM D2996 specification RTRP 11CF1-5430, RTRP-11AF1-2214, RTRP-11AF1-2216.

TABLE 2

	Option 1	Option 2
Pipe	FRP Jacket	Steel
Size	O.D.	O.D.
1/2" + 1/2"	4.50"	4.500"
3/4" + 3/4"	4.50"	4.500"
1" + 1"	6.63"	6.625"
1¼" + 1¼"	6.63"	6.625"
11/2" + 11/2"	6.63"	6.625"
2" + 2"	8.64"	8.625"
21/2" + 21/2"	8.64"	8.625"
3" + 3"	10.70"	10.750"

Containment Pipe Coating For Below Grade:

Conduit exterior shall be factory coated with a Fusion Bonded Epoxy. All exterior surfaces of the conduit shall be shot blasted prior to the application of the coating.

Fusion Bonded Epoxy is a N.A.C.E & N.A.P.C.A. approved corrosion coating.

Installation:

No Piping shall be installed in standing water. Trenches shall be maintained dry until final field closure is complete. The installing contractor shall handle the piping system in accordance with the directions furnished by the manufacturer and as approved by the architect and engineer. The service piping shall be hydrostatically tested to 1-1/2 times the operating pressure, or as specified in the contract documents. The non-metallic outer jackets shall be tested to 5 psi and 15 psi for the metallic secondary containment. The test shall be maintained for a minimum time of 1 hour. EXERCISE DUE CARE WHEN INSTALLING AND TESTING THE PIPING SYSTEM.

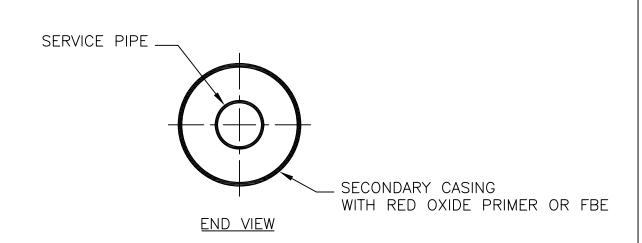
Accessories:

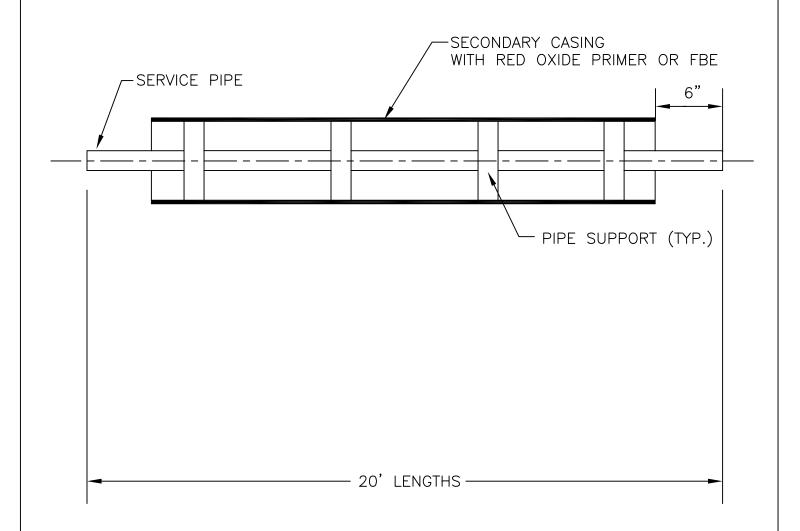
- Heat Tracing
- Leak Detection
- Cathodic Protection

Optional Systems:

 Contact your Tricon representative for available sizes and system options.

Tricon Piping Systems, Inc.
P.O. Box 361
Canastota, NY 13032
Tel: 315-697-8787
Fax: 315-697-8788
www.triconpiping.com



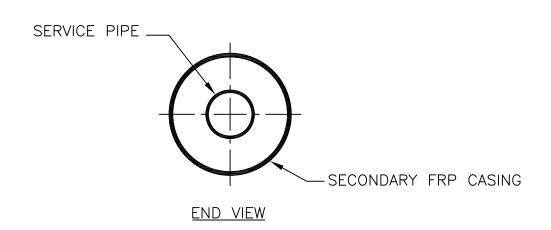


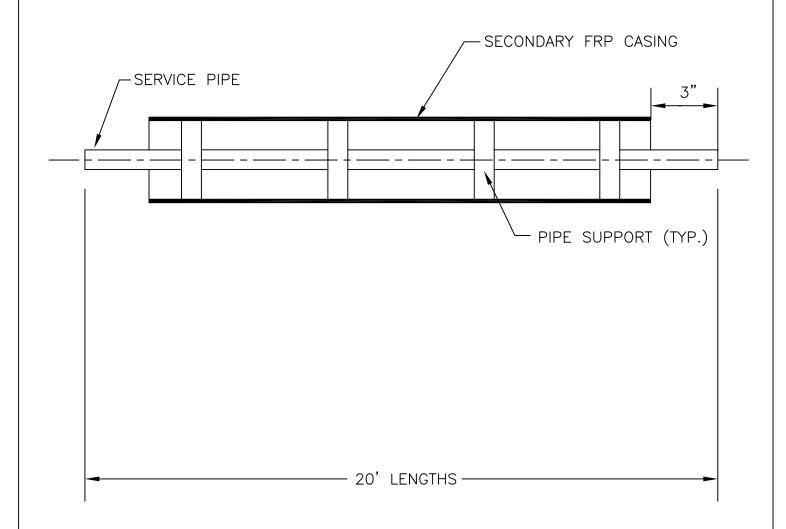
STRAIGHT LENGTH DETAIL FOR ABOVE GRADE APPLICATIONS

TRICON DOUBLE-CON

Date: 03/09/06 Dwg. No.: DC-1A







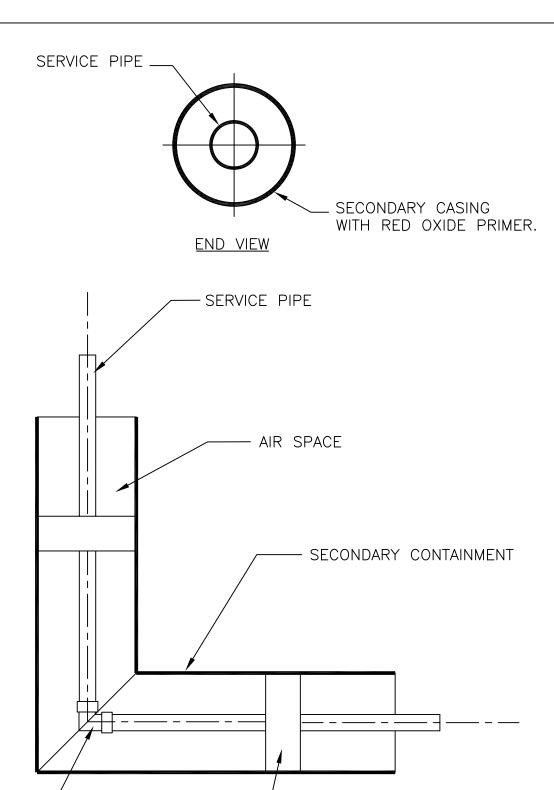
STRAIGHT LENGTH DETAIL FOR BELOW GRADE APPLICATIONS

Rev.:

TRICON DOUBLE-CON

Date: 03/09/06 Dwg. No.: DC-1B





90° ELBOW DETAIL

90° ELBOW

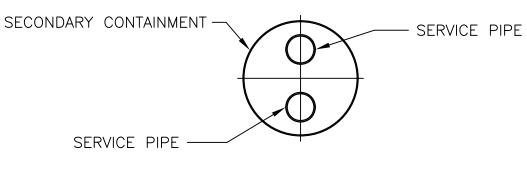
OR AS REQUIRED

TRICON DOUBLE-CON

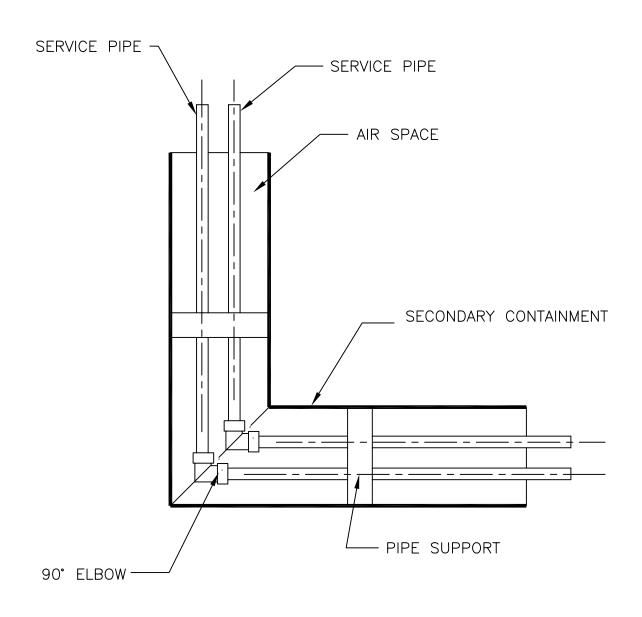
Date: 03/09/06 Dwg. No.: DC-2A

- PIPE SUPPORT





END VIEW

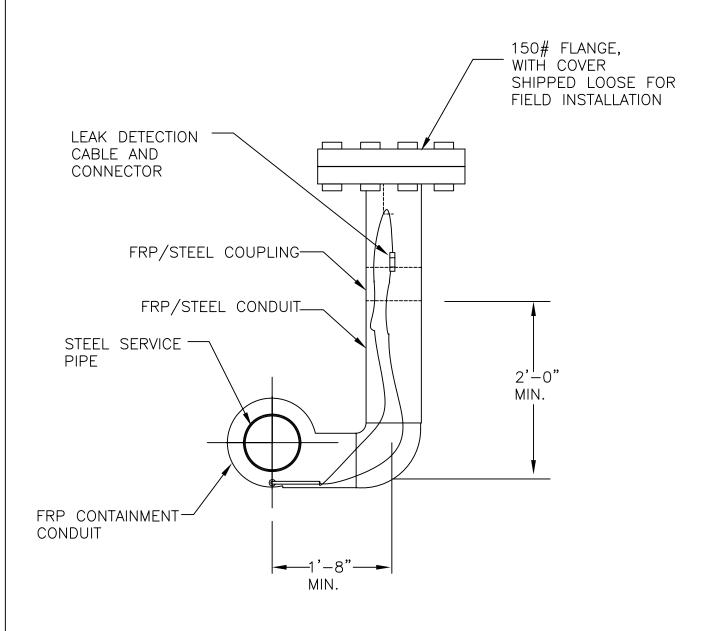


Rev.:

TRICON DOUBLE-CON

Date: 03/09/06 Dwg. No.: DC-2B





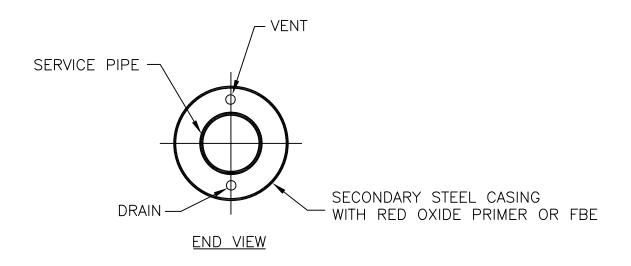
	PULL	PORT	TEE	DETAIL
--	------	------	-----	--------

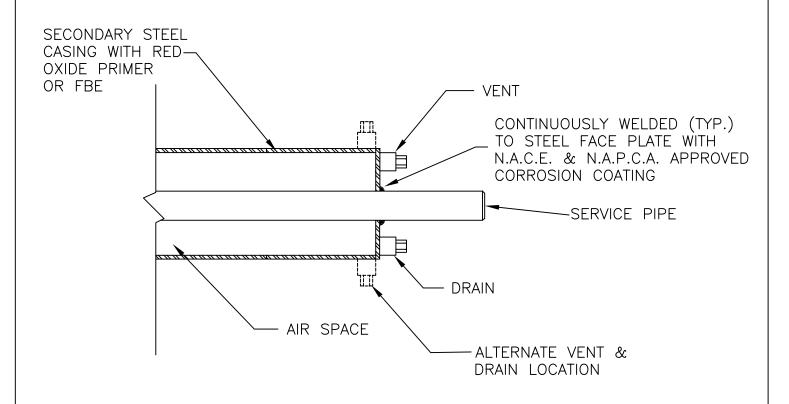
TRICON DOUBLE-CON

Date:03/09/06 Dwg. No.: DC-3

Rev.:







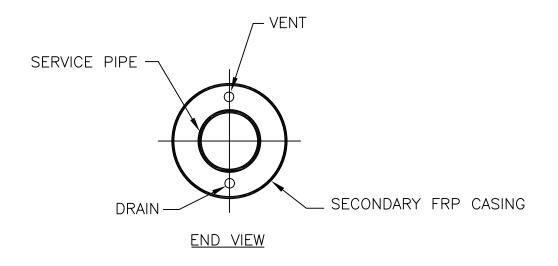
END SEAL DETAIL FOR ABOVE GRADE APPLICATIONS

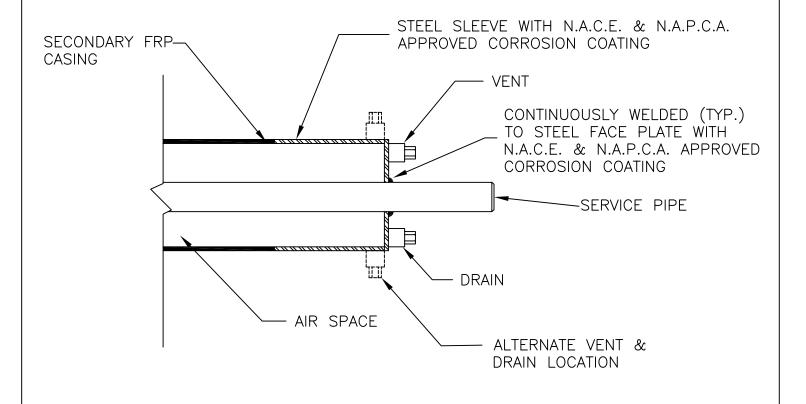
Rev.:

TRICON DOUBLE-CON

Date: 03/09/06 Dwg. No.: DC-4A









END SEAL DETAIL FOR BELOW GRADE APPLICATIONS

TRICON DOUBLE-CON

Date: 03/09/06 Dwg. No.: DC-4B





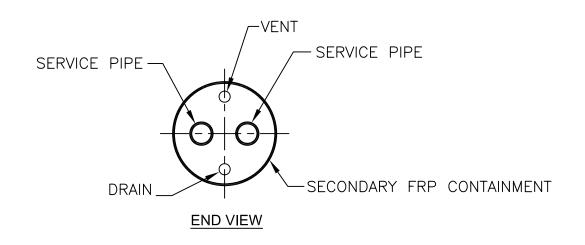


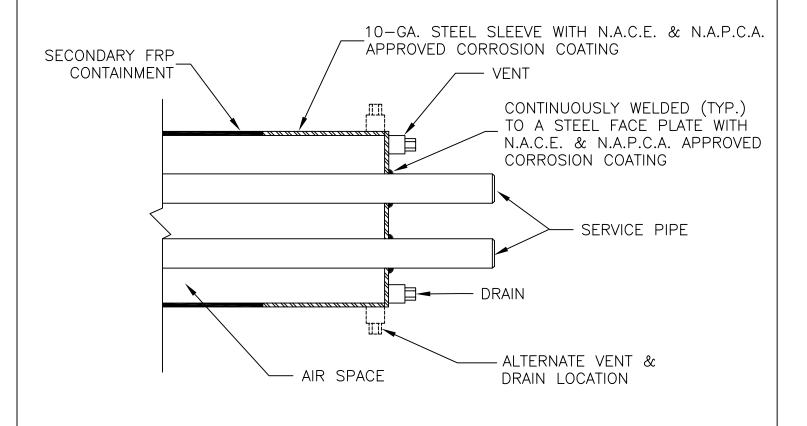
END SEAL DETAIL FOR BELOW GRADE APPLICATIONS

TRICON DOUBLE-CON

Date: 03/09/06 Dwg. No.: DC-4B







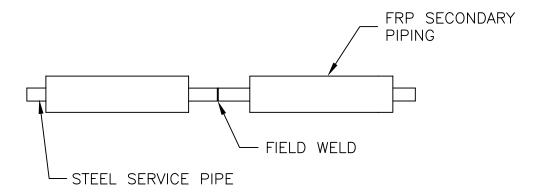
END SEAL DETAIL FOR BELOW GRADE APPLICATIONS

TRICON DOUBLE-CON

Date: 03/09/06 Dwg. No.: DC-4D

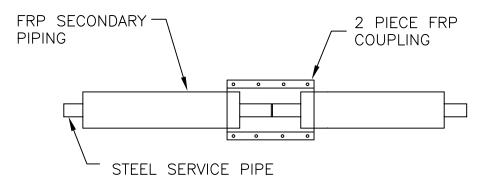


PHASE 1



WELD SERVICE PIPE AND TEST AS REQUIRED.

PHASE 2



PLACE 2-PC FRP COUPLING OVER JOINT FOR DRY FIT. LIGHTLY SAND HIGH SPOTS IF REQUIRED. REMOVE FRP COUPLING AND APPLY ADHESIVE (PER INSTRUCTIONS) TO COUPLING AND REAPPLY TO JOINT AND TIGHTEN BOLTS.



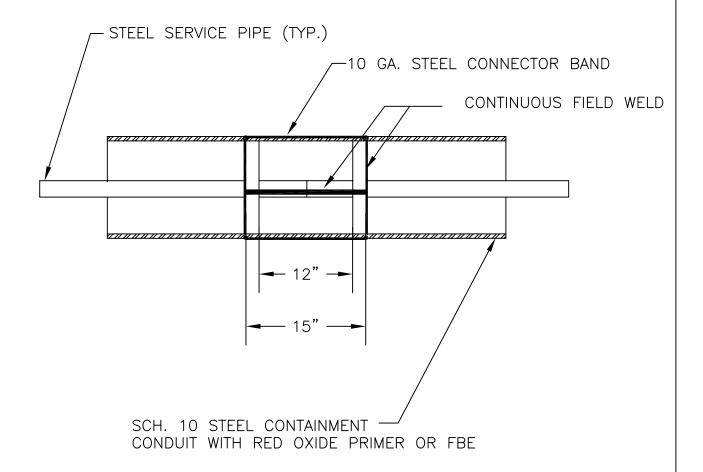
TRICON PIPING RECOMMENDS THAT YOU DO NOT TEST ANY INSTALLATION WITH AIR OR GAS DUE TO SAFETY HAZARDS

BELOW GRADE FIELD JOINT DETAIL WITH FRP SECONDARY PIPING

TRICON DOUBLE-CON

Date: 03/09/06 Dwg. No.: DC-5





INSTALLATION PROCEDURE

- 1. SLIDE 10 GA. SLEEVE OVER CONTAINMENT CASING PRIOR TO WELDING SERVICE PIPE.
- 2. WELD SERVICE PIPE AND TEST AS REQUIRED.
- 3. APPLY 10 GA. STEEL CONNECTOR BAND OVER THE SECONDARY PIPE.
- 4. WELD CONNECTOR BAND HORIZONTALLY AND CIRCUMFERENTIALLY. PAINT BAND WITH PRIMER.

ABOVE GRADE FIELD JOINT DETAIL

TRICON DOUBLE-CON

Date: 03/09/06 Dwg. No.: DC-6

